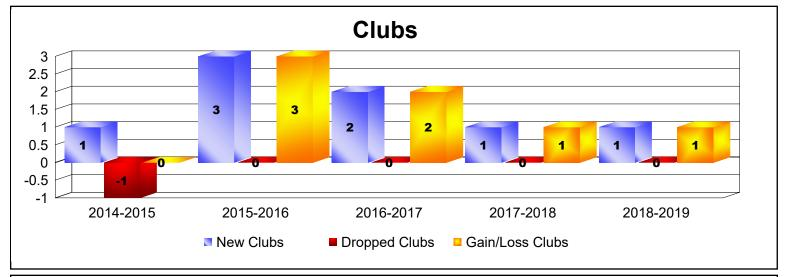
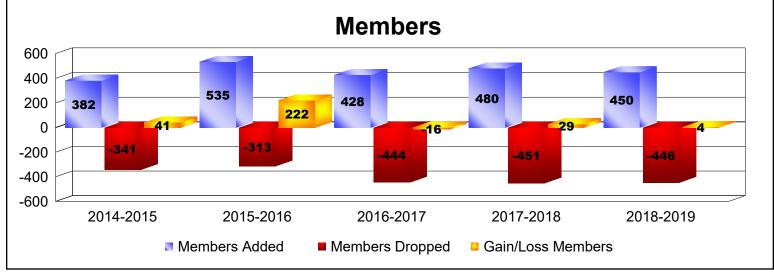
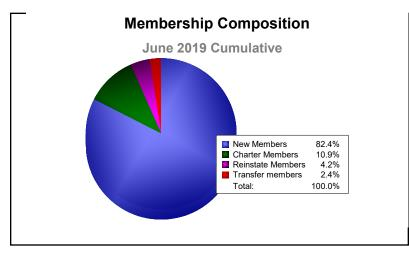
District 300 F

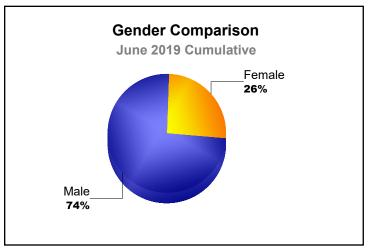
As of June 2019 Cumulative

Year	New Clubs	Dropped Clubs	Gain/ Loss Clubs	New Members	Charter Members	Reinstate Members	Transfer Members	Total Member Added	Total Members Dropped	Gain/ Loss Members
2014-2015	1	-1	0	316	36	19	11	382	-341	41
2015-2016	3	0	3	411	93	26	5	535	-313	222
2016-2017	2	0	2	343	62	20	3	428	-444	-16
2017-2018	1	0	1	403	41	28	8	480	-451	29
2018-2019	1	0	1	371	49	19	11	450	-446	4
Average	2	0	1	369	56	22	8	455	-399	56









MBR0065 Page 1 of 1 10/23/2019 1:29:18PM